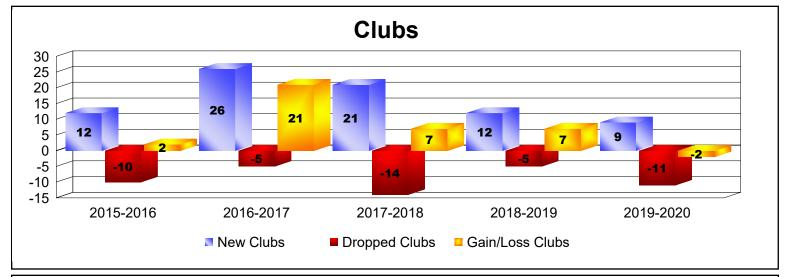
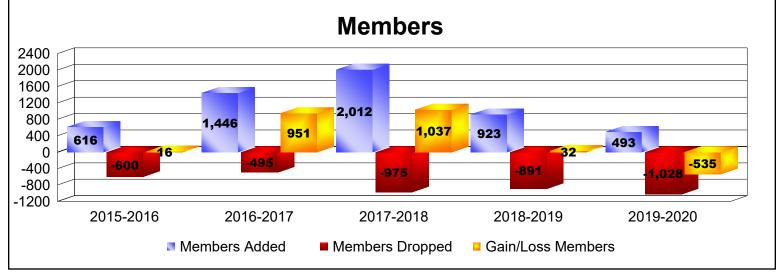
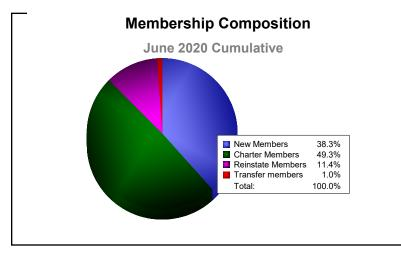
District 322 E

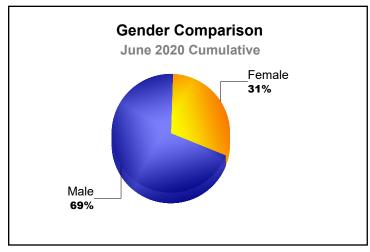
As of June 2020 Cumulative

Year	New Clubs	Dropped Clubs	Gain/ Loss Clubs	New Members	Charter Members	Reinstate Members	Transfer Members	Total Member Added	Total Members Dropped	Gain/ Loss Members
2015-2016	12	-10	2	178	363	72	3	616	-600	16
2016-2017	26	-5	21	562	792	87	5	1446	-495	951
2017-2018	21	-14	7	1224	682	91	15	2012	-975	1037
2018-2019	12	-5	7	459	376	83	5	923	-891	32
2019-2020	9	-11	-2	189	243	56	5	493	-1028	-535
Average	16	-9	7	522	491	78	7	1098	-798	300









MBR0065 Page 1 of 1 7/7/2020 3:42:50AM